

APR/MAY/JUNE

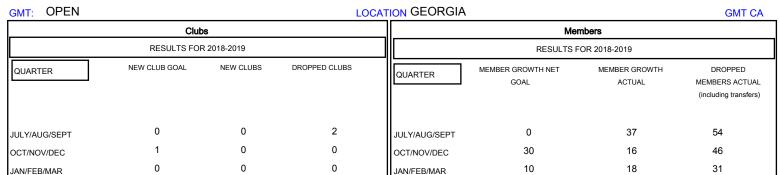
0

## MONTHLY MEMBERSHIP PROGRESS REPORT

District 18 O

Results as of: 06/30/2019

43

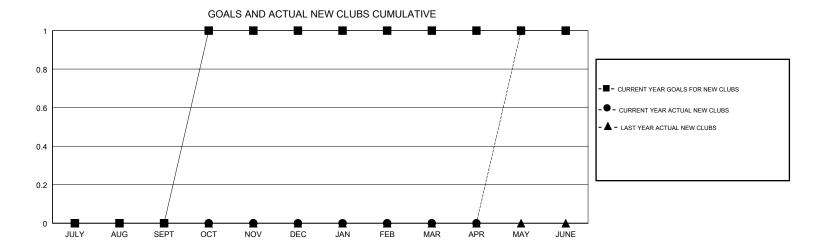


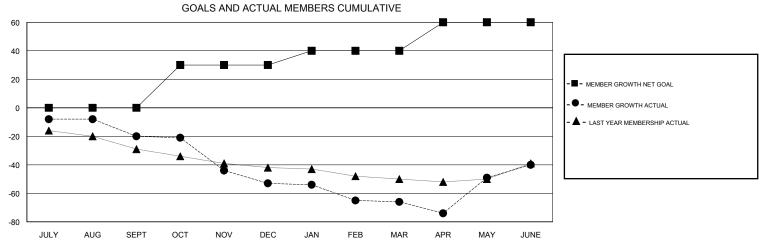
APR/MAY/JUNE

20

71

0





DROPPED CLUBS: 2  DROPPED MEMBERS		28 CLUBS OF 55 ADDED 1 OR MORE NEW MEMBERS	GENDER DISTRIBUTION  MALE 789 (70.45%)  FEMALE 331 (29.55%)  Women Percentage Fiscal Year Goal: 40%	
DECEASED	25	CLICK HERE FOR CUMULATIVE  MEMBERSHIP DATA	TOTAL FAMILY UNIT MEMBERS	173
CLUB CANCELLED	11			00
OTHER	138		FAMILY MEMBERS PAYING HALF DUES	88
TOTAL	174			